

SHORT TERM FAMILY HOUSING- WARD 5

December 21, 2016

BOARD OF ZONING ADJUSTMENT

1700 RHODE ISLAND AVE, NE WASHINGTON, DC 20018

TABLE OF CONTENTS:

Cover	1
Site Location and Existing Zoning	2
Overall Site Map	3
Street View	4
Community Context	5
Existing Survey	6
Landscape Site Plan	7
Roof Plan	8
Floor Plans	9
Zoning Data	14
Building Data	15
Site Section	16
Exterior Perspective	17
Elevations	18
Building Sections	20
Addendum BZA Application	21

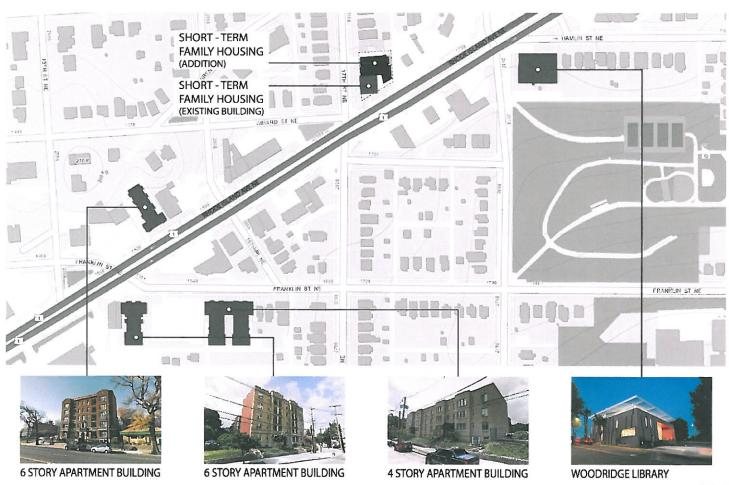






















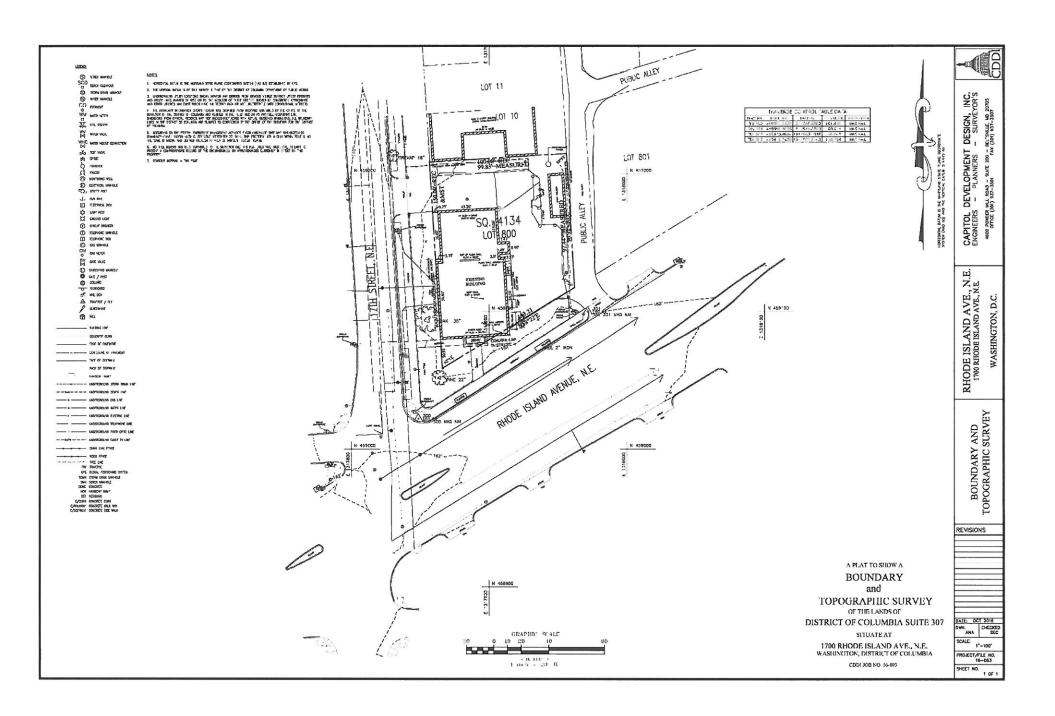














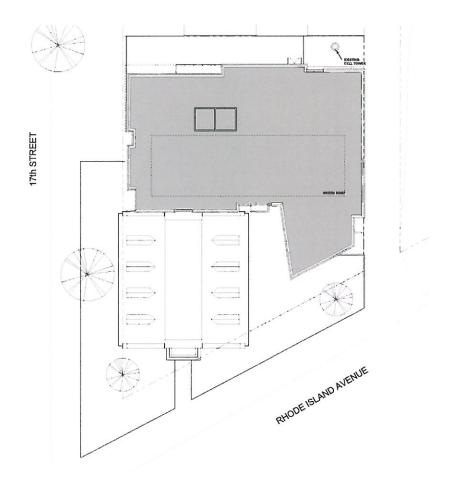












	UNIT COUNT PER FLOOR		
Level	Area	Department	Count
2 SECOND FL.	3725 SF	RESIDENT UNIT	11
3 THIRD FL	3764 SF	RESIDENT UNIT	11
4 FOURTH FL	2761 SF	RESIDENT UNIT	8
5 FLOOR	2761 SF	RESIDENT UNIT	1 8
6 SIX	2761 SF	RESIDENT UNIT	1 8
	15772 SF		46

	FA	MILY BATH PER FLOOR		
Level	Name	Department	Area	Count
2 SECOND FL	FAMILY	FAMILY BATHROOMS	220 SF	4
3 THIRD FL.	FAMILY	FAMILY BATHROOMS	220 SF	4
4 FOURTH FL.	FAMILY	FAMILY BATHROOMS	180 SF	3
5 FLOOR	FAMILY	FAMILY BATHROOMS	160 SF	3
6 SIX	FAMILY	FAMILY BATHROOMS	219 SF	4
Grand total: 18			979 SF	18

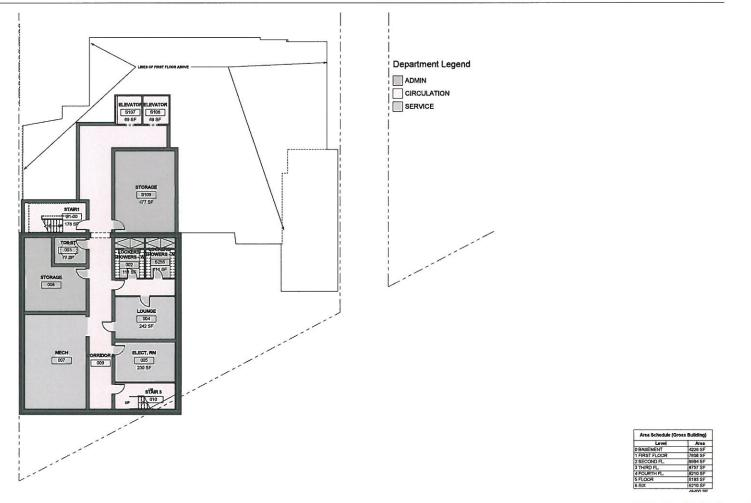
Lavel	Hame	Department	Area	Cours
2 SECOND FL.	PRIVATE	PRIVATE BATHROOMS	148 SF	3
3 THIRD FL	PRIVATE	PRIVATE BATHROOMS	148 SF	3
4 FOURTH FL	PRIVATE	PRIVATE BATHROOMS	118 SF	2
5 FLOOR	PRIVATE	PRIVATE BATHROOMS	118 SF	2
6 SIX	PRIVATE	PRIVATE BATHROOMS	58 SF	1
			589 SF	11

Area Schedule (Gross Building)		
Level	Area	
0 BASEMENT	4228 SF	
1 FIRST FLOOR	7808 SF	
2 SECOND FL.	8994 SF	
3 THIRD FL.	8757 SF	
4 FOURTH FL.	6210 SF	
5 FLOOR	6193 SF	
6 SIX	6210 SF	
	48400 SI	



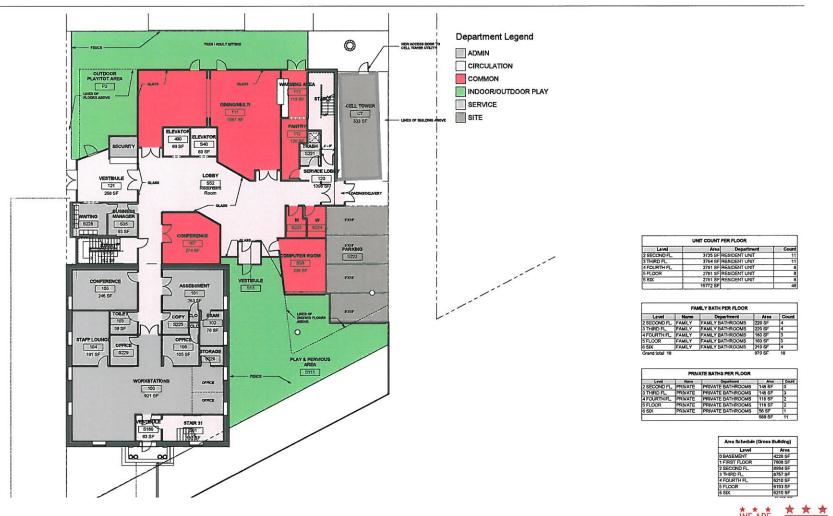




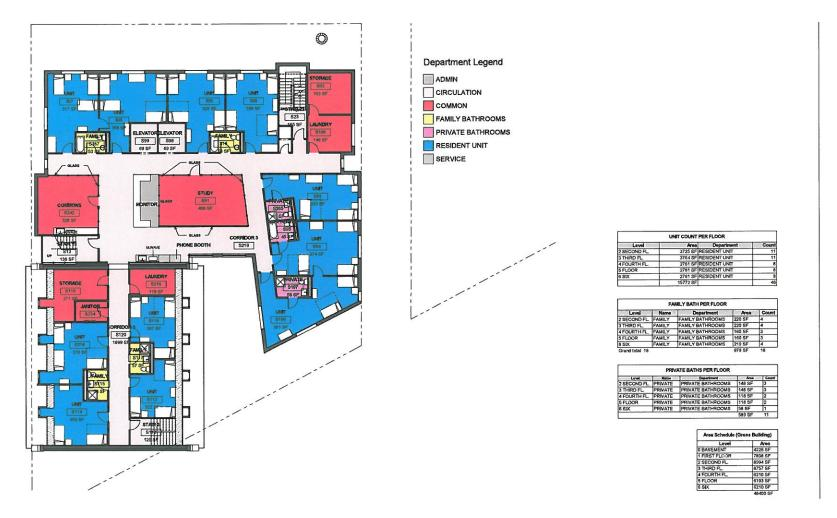




December 21, 2016



R. McGhee & Associates











	UNIT COUNT PER FLOOR		
Level	Area	Department	Count
2 SECOND FL.	3725 SF	RESIDENT UNIT	11
3 THIRD FL.	3764 SF	RESIDENT UNIT	11
4 FOURTH FL.	2761 SF	RESIDENT UNIT	8
5 FLOOR	2761 SF	RESIDENT UNIT	8
6 SIX	2761 SF	RESIDENT UNIT	8
	15772 SF	N-2	46

	FAMILY BATH PER FLOOR			
Level	Name	Department	Area	Count
2 SECOND FL	FAMILY	FAMILY BATHROOMS	220 SF	4
3 THIRD FL.	FAMILY	FAMILY BATHROOMS	220 SF	4
4 FOURTH FL	FAMILY	FAMILY BATHROOMS	160 SF	3
5 FLOOR	FAMILY	FAMILY BATHROOMS	160 SF	3
6 SIX	FAMILY	FAMILY BATHROOMS	219 SF	4

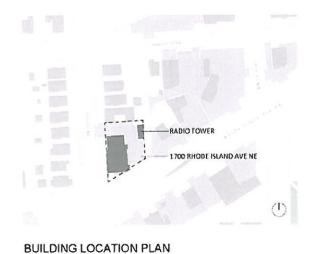
	PRIVATE BATHS PER FLOOR			
Lowe	Manne	Department	Area	Cours
2 SECOND FL	PRIVATE	PRIVATE BATHROOMS	148 SF	3
3 THIRD FL	PRIVATE	PRIVATE BATHROOMS	148 SF	3
4 FOURTH FL.	PRIVATE	PRIVATE BATHROOMS	118 SF	2
5 FLOOR	PRIVATE	PRIVATE BATHROOMS	118 SF	12
6 SIX	PRIVATE	PRIVATE BATHROOMS	58 SF	1
			589 SF	11

Area Schedule (Gross Building)		
Level	Area	
0 BASEMENT	4228 SF	
1 FIRST FLOOR	7808 SF	
2 SECOND FL.	8994 SF	
3 THIRD FL	8757 SF	
4 FOURTH FL.	6210 SF	
5 FLOOR	6193 SF	
6 SIX	6210 SF	
	48400 SI	









	FAMILY BATH PER FLOOR			
Level	Name	Department	Area	Count
2 SECOND FL.	FAMILY	FAMILY BATHROOMS	220 SF	4
3 THIRD FL.	FAMILY	FAMILY BATHROOMS	220 SF	4
4 FOURTH FL.	FAMILY	FAMILY BATHROOMS	160 SF	3
5 FLOOR	FAMILY	FAMILY BATHROOMS	160 SF	3
6 SIX	FAMILY	FAMILY BATHROOMS	219 SF	4
Grand total: 18		**	979 SF	18

	PRIVATE BATHS PER FLOOR			
Level	Name	Department	Area	Count
2 SECOND FL.	PRIVATE	PRIVATE BATHROOMS	148 SF	3
3 THIRD FL.	PRIVATE	PRIVATE BATHROOMS	148 SF	3
4 FOURTH FL.	PRIVATE	PRIVATE BATHROOMS	118 SF	2
5 FLOOR	PRIVATE	PRIVATE BATHROOMS	118 SF	2
6 SIX	PRIVATE	PRIVATE BATHROOMS	58 SF	1
		-	589 SF	11

Area Schedule (Gross Building)		
Level	Area	
BASEMENT	4228 SF	
1 FIRST FLOOR	7808 SF	
2 SECOND FL.	8994 SF	
3 THIRD FL.	8757 SF	
4 FOURTH FL.	6210 SF	
5 FLOOR	6193 SF	
6 SIX	6210 SF	
	48400 SE	







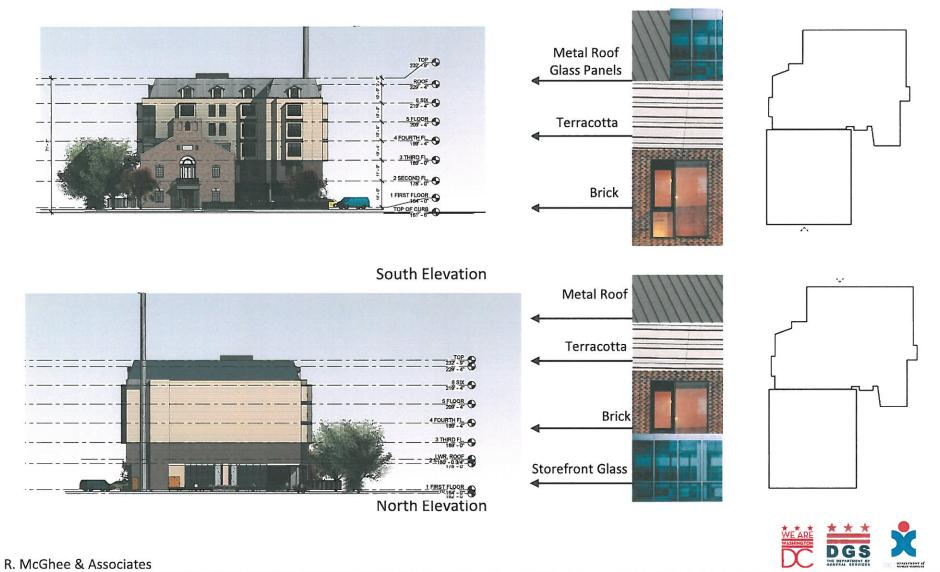












R. McGhee & Associates

